EU REPRESENTATIVE / IMPORTER: Nissha Medical Technologies SAS 25 Boulevard de la Paix 95800 Cergy, France +33 1 39 72 66 66

Graphic Controls Acquisition Corp. d.b.a. Nissha Medical Technologies 400 Exchange Street Buffalo, NY 14204 USA HS.NisshaMedical.com

MF

ECG DIAGNOSTIC ELECTRODE **MR CONDITIONAL**

EC REP

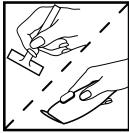


nissha

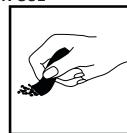
MEDICAL TECHNOLOGIES

Product No	Reference No	Product No	Reference No	DURATION OF USE
6500050V	A10031-50RT	6502690V	Z05MTRT-5	
6500052V	A10031-60RT	6502691V	Z05MTRT-50	
6500046V	A10025-60	6502696V	Z05SGRT-30	
6502952V	A10032RT-5NB	6502697V	Z05SGRT-50	
6500074V	A10083-3	6502724V	Z35RT-3	
6500075V	A10083-5	6502725V	Z35RT-5	● < 72 hours
6502686V	Z05MCRT-50	6502726V	Z35RT-50	

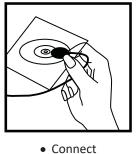
INSTRUCTIONS FOR USE

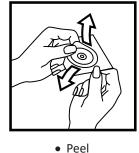


Shave/Clip



Prep







Apply

CAUTIONS

- Federal law restricts this device to sale by or on the order of a physician. •
- ECG electrodes should only be used by or in consultation with a health care provider familiar with their proper placement and use;
- ECG electrodes may damage the skin if removed carelessly; •
- ECG electrodes should be applied only to intact, clean skin (e.g., not over open wounds, lesions, infected, • or inflamed areas); and
- ECG electrodes should be properly disposed of after use •
- Minor skin irritation can occur with electrode use. If skin irritation occurs, please contact your prescribing • physician or health care professional.

PRECAUTIONS

During surgical procedures, electrodes should be placed as far as possible from any electro-surgical area to minimize unwanted RF current flow.

LATES

Not made with natural rubber latex 50°F 90°F

10°C

Rx ONLY

Self-adhesive electrodes should be replaced if they no longer stick firmly to the skin. •

MD





CE